

Western Europe just an arm's length away

CTPark Budapest West is located next to the town of Biatorbágy at the M1 highway, in the vicinity of the M0 ring road and only 15 kms from Budapest city center.

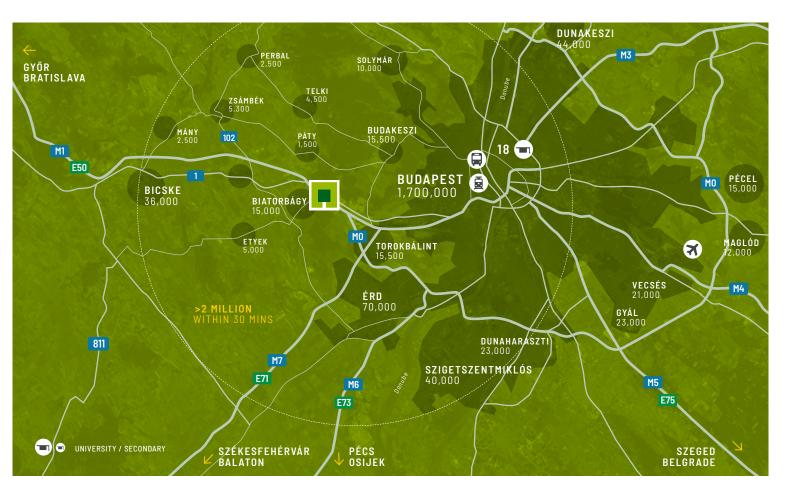
PARK FEATURES

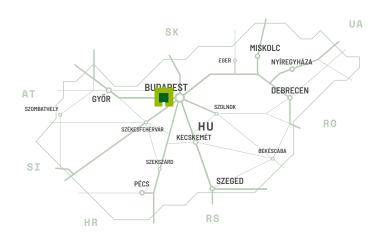
- ▶ Large accessible skilled labour pool
- ▶ Well established industrial zone
- Public transport close by (bus/train)



MAJOR CITIES

M0 junction	1 km	couple min
	15 km	0h 10 min
Budapest Airport	52 km	0h 40min
Bratislava	183 km	1h 52min
Vienna		2h 37min







On M1 highway, 19 km from Budapest City Center

The property is a state-of-the-art warehouse-distribution center, a green field investment on 76 ha land with a building complex of nearly 280,000 m2 floorspace. The park houses Hungary's first ever "Outstanding"-rated BREEAM-certified building, as well as several other, "Very Good" and "Excellent"-rated industrial warehouses.

Ideal place for business activities conducted in Hungary and CEE region with respect to warehousing, distribution, cross-docking and other value added operations.

PARK FEATURES


- Elegant natural landscaping
- ► Solar ready roofs
- ► Electric charging stations
- ▶ Bike path nearby
- Several Clubhaus amenities available for tenants, including event space, meeting room, fully equipped kitchen, language course, community happenings, etc.




No.1 location for Manufacturing and Logistics

AVAILABLITY & DELIVERY

BIA 2C	10,282 sqm	available
BIA 3	33,477 / 71,092 sqm	available
BIA 8	1,614 / 6,600 sqm	available
BIA10A	24,520 sqm	planned
BIA10B	26,846 sqm	planned
BIA10C	26,846 sqm	planned
BIA 25	16.965 / 28.716 sam	available

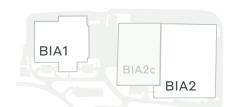


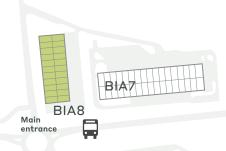


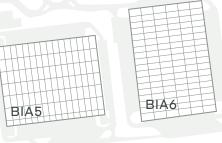
Built available

Built occupied

Planned

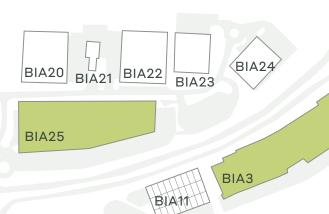




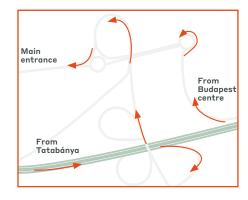




Tatabánya 40 km Györ 104 km



Budapest centre 20 km Szeged 180 km



KEY PARK DATA

CTPark Budapest West

SOLAR READY



LANDSCAPED



NEARBY RESTAURANTS



NEARBY SHOPPING



ELECTRIC CHARGERS



BIKE PATHS NEARBY

AVAILABLE NOW

79,680 sqm

DEVELOPMENT OPPORTUNITY

78,212 sqm

BUILT-UP AREA

293,909 sqm

TOTAL AREA

91.03 ha

PARK & NEARBY INVESTORS

Englmayer Hungaria
GSI Hungary
Aldi Magyarorzság
Alpine European Electronics

Ikea Warehouse

INDUSTRIES IN THE PARK

51% 3PL

24% Manufacturing

19% Retail Trade

4% Automotive


1% Other

|% Wholesale Trade



The park where your needs meet your expectations

The property is a state-of-the-art warehouse-distribution center, a green field investment on 76 ha land with a building complex of nearly 280,000 sqm floorspace. The park houses Hungary's first ever "Outstanding"-rated BREEAM-certified building, as well as several other, "Very Good" and "Excellent"-rated industrial warehouses. It is the largest CTPark in Hungary and the sixth largest in the CTPark Network.








Clubhouse

The park's largest - BIA3 - building offers CTP's first Hungarian Clubhaus: a community hub which offers tenants the opportunity to host meetings, trainings and other team building events in a modern, highly equipped and comfortable area, at no extra cost. From logistics point of view this is the ideal place for business activities conducted in Hungary and CEE region with respect to warehousing, distribution, cross-docking and other value-added operations for ambient, temperature controlled, chilled as well as frozen goods.

Coming soon:

- ▶ Blood donation Q3 2023
- ► English business language course for Tenants – Q3 2023









Embedding parks in communities

••••••

In large parks, we develop our Clubhaus concept, which acts as the community hub, not only for the people working in the park, but also for nearby residents. Each Clubhaus incorporates spaces for public meetings, educational and training events, as well as team building. Outfitted with a pleasantly designed atmosphere, the Clubhaus is a vibrant community setting with healthy food options, doctors offices and a place where park residents can meet with our on-site community and park managers.

CTParks are designed to be both a convenient and healthy workplace. We go the extra mile to incorporate safe bike and walking lanes, and work with local authorities to ensure ample public transportation connections to nearby cities and towns, making it easy for employees to get to work.















SUSTAINABILITY

Sustainability is in our DNA

Sustainability is built into all aspects of our parks, with the ultimate goal of mitigating the environmental impact our parks have.

We provide:

- ► energy-efficient buildings
- ▶ high-quality insulation
- ▶ low-carbon materials
- ► BMS monitoring of energy use to reduce overall energy consumption
- ► solar plants to ensure the supply of clean energy to our tenants
- ► EV charging stations
- water containment and reuse systems
- ► landscaping with high grasses and local trees to ensure water stays in the soil
- biodiversity with insect hotels& beehives

Because we build parks, not just buildings, CTP's approach to sustainabilty ensures the lower environmental impact of our operations, but also pleasant and enjoyable places to work—a benefit to park residents and local communities alike.









ABOUT US

CTP Parkmaker Service Provider

Long-term Owner Operator: We are with you for the long term.

Developer: We build to the highest quality standards, and know how to upgrade or, expand your premises on time and on budget.

Energy: CTP invests in solar energy to compliment our already energy-efficient buildings to supply our tenants and surrounding communities with green energy.

On Site: CTP as a long-term owner views our clients as partners, and we have friendly, service-oriented park managers to maintain on-going communication with you as our client, to better understand your needs, so you can focus on your core business.







Grow Together: CTP adds value by taking care of your premises through on-going maintenance, permitting and local regulations. More than just facility managers, our team is trained to care for your labour needs in addition to your company growth and ESG goals, acting as a partner between your company and local schools, universities, charities and public administrators. And when you need to expand, CTP is there with you to expand no matter if its in the current or to a new location. Our strong financial position allows us to invest to help your company expand, so you can focus on your core business.





PUBLIC BUS/ TRANSIT



SECURED AREA















A high-quality building in a healthy environment

Intelligent engineering extends beyond the building's walls. Smart landscaping, water retention technology, and solar-energy solutions ensure low environmental impact and a workplace where employees can thrive.

ROOF: Tenants benefit from secure. low-maintenance insulation that is 100% waterproof and UV-resistant. All new roofs are built 'solar-ready' with a minimum of 10% skylight coverage. Ventilation flaps provide ample natural light and a source of sustainable energy.

OUTSIDE AREAS: Yards, parking lots, and pavements are illuminated by parapet lights located at 18-metre intervals. Illumination intensity is set according to functional use and applicable standards.

HYDRAULIC DOCK LEVELLERS:

Large industrial sectional doors are equipped with motorised/hydraulic control and dynamic load capacity of 6,000 kilograms, with insulation between leveller and frame. Dock levellers reach a height of 1.15 metres above the loading yard at the initial position.

SIGNAGE & BRANDING: All CTParks are well-signed to ensure visitors and suppliers can easily locate our tenants. Ample space is provided for tenant logos for high visibility and brand recognition.

FACADE: Facade sandwich panels (Trimo, Kingspan, or similar) have a mineral wool core, providing 120 minutes of fire resistance.

FENCE, GATES & PAVEMENT: Fences encircle the yard at a height of two metres. A gatehouse can be found at the entrance to the yard or site according to local conditions. Roads are primarily paved with asphalt and parking lots with industrial concrete.

LANDSCAPING: CTParks are landscaped with trees, shrubs, grass, and flowers, so employees enjoy a refreshing and productive work environment.

PUBLIC TRANSPORT & ACCESS:

Because each CTPark is an integral part of the local community, we work with authorities to provide dedicated bus stops and other public transit links, and we sometimes offer CTPark shuttle services where needed.























SERVER

LED LIGHTING



Cost saving & high quality

SUSTAINABILITY

All buildings are designed for minimal environmental impact and efficient utilisation of energy, water, and other resources. Materials and installations are carefully selected to minimise maintenance costs. All buildings are built to achieve a minimum certification of BREEAM Very Good CTP is ISO 14001 certified for Construction and Property Management. All new buildings are constructed according to ISO guidelines. New buildings are added to the ISO certification list during annual audits.

SPRINKLERS & FIRE SAFETY

Each warehouse and production hall is equipped with an ESFR ceiling sprinkler system. Fire protection design, including portable fire extinguishers and other equipment, is adapted and implemented according to applicable standards.

HALLS Halls are constructed of precast reinforced concrete frames with a modular column grid and a standard clearance height of 12 metres, allowing for maximum mobility. Adequate preparations are made for cranes and crane-ways as needed. A mezzanine above the docks boasts a load-bearing capacity of 500 kilograms per square metre.

OFFICES Designed for optimal functionality, office units have a maximum depth of eight metres, with raised floors and drop ceilings and clearance height of 2.75 metres. Wiring ducts run along each room below window sills for easy access to electrical and network outlets. Heating and air conditioning units are hidden above suspended ceilings, and ventilation units can be found in rooms without windows. Each kitchenette is outfitted with a linoleum floor, sink, microwave oven, fridge, and dishwasher.

LIGHTING Energy-efficient lighting provides just the right lux in just the right location. Recessed LEDs in the production and warehouse areas adjust automatically according to daylight intensity. Lighting intensity also varies throughout the warehouse space: corridors between racks are lit to 150 lux, storage areas 200 lux, and loading dock areas 300 lux. The production hall is lit to 300 lux.

FLOORS Steel-fibre reinforced concrete floor slabs resist dust and stains. A standard load-bearing capacity of five tons per square metre is ideal for all warehouse racking systems and light industrial machinery.

HVAC SYSTEMS All air-handling units are equipped with heat recovery with over 67% efficiency. Production halls are kept at 17°C and warehouses at 12°. Roof units ensure hall ventilation, destratification fans circulate hot air, and over- and underpressure technologies ventilate locker rooms and bathrooms. Warmwater and decentralised gas heating units keep hallways warm.





CLIENTS REQUIREMENTS

Turn-key, built-to-suit solutions to fit clients' exact requirements.





FLEXIBLE OPTIONS

Flexible options for dock levellers and loading ramps.





END-TO-END DEVELOPMENT SERVICE

End-to-end development services including permitting, design, construction, project management, and facility management after move-in.





HIGH-QUALITY STANDARDS

High-quality standards including flexible 12×24m grid, partition walls, sprinkler & fire safety systems, LED & natural lighting





LANDSCAPED GREEN

Landscaped green areas with year-round park management services.





EPC RATINGS

Energy efficient buildings built to BREEAM standards and high EPC ratings. All new buildings are built to BREEAM Very Good or Higher rating





WHERE YOU NEED TO BE

10 countries

TRACK RECORD OF SUCCESS

11.8 million sqm GLA

23.4 million sqm calais landbank

LONG TERM PARTNER

>1,000 clients

András Kiss Senior Business Developer, Hungary

+36 30 847 3671 andras.kiss@ctp.eu





GREECE